CIGNA Choice Fund® Two Year Experience Study 2005-2006

December, 2007

© Copyright 2007 CIGNA. All rights reserved. "CIGNA" is a registered service mark of CIGNA Intellectual Property, Inc., licensed for use by CIGNA Corporation and its subsidiaries. Products and services are provided exclusively by operating subsidiaries, and not by CIGNA Corporation. Copying, reproduction, modification, or distribution of this material in whole or in part is prohibited without express prior written consent from CIGNA.

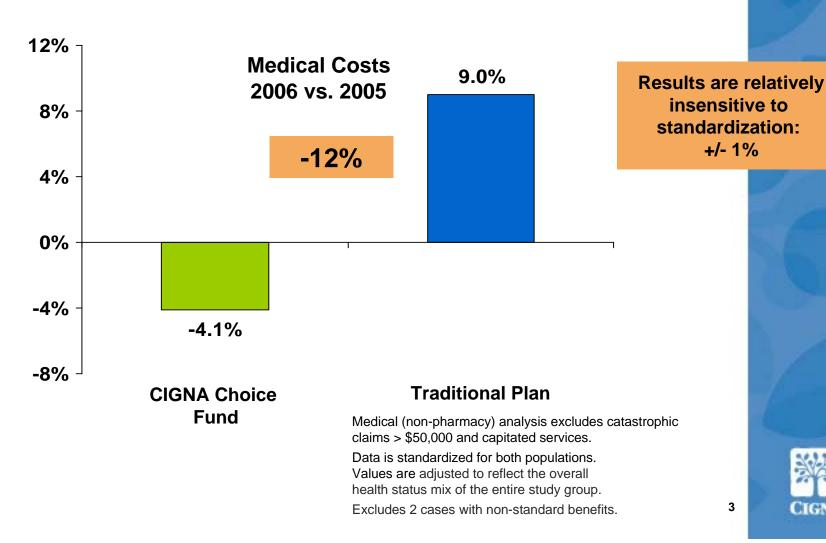
Key Findings

- ✓ Total medical cost trends were lower for both first year and second year CDHP members
- ✓ Member out-of-pocket costs were similar
 - First year members similar out-of-pocket costs
 - Second year CDHP out-of-pocket costs reduced for both HRA and HSA members
- ✓ Use of preventive care increased
 - First year visits increased
 - Second year visits remained higher than traditional
- ✓ Use of Evidence Based Medicine was similar to traditional plans
- Increase in use of maintenance medications that support chronic conditions



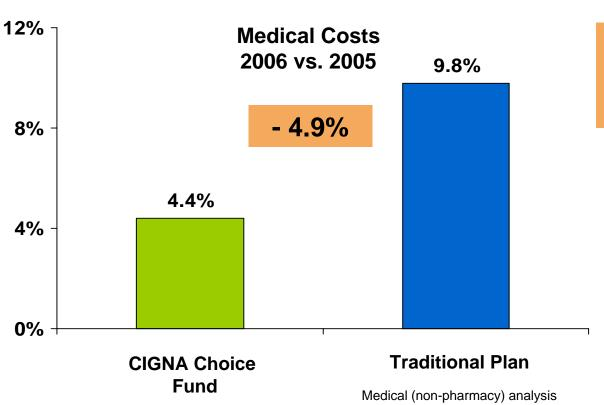
First Year Medical Trend Impact

CIGNA Choice Fund first year medical cost trend significantly lower than traditional plans



Second Year - Medical Trend Impact

CIGNA Choice Fund medical cost trend is lower in the second year than traditional plans



Results are relatively sensitive to standardization: +/- 2-3%

Medical (non-pharmacy) analysis excludes catastrophic claims > \$50,000 and capitated services.

Data is standardized for both populations. Values are adjusted to reflect the overall health status mix of the entire study group

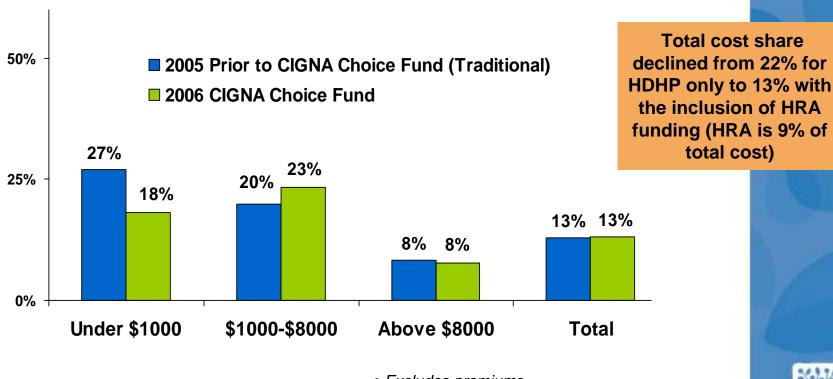


Member Medical Cost Share – New CIGNA Choice Fund First Year HRA Members

Cost-shifting did not occur. The overall percentage share of total costs paid by CIGNA Choice Fund members remained approximately the same

Member Cost Share Percentage by Claim Categories

CIGNA Choice Fund HRA



- Excludes premiums
- Medical only
- Unadjusted cost data includes all costs



total cost)

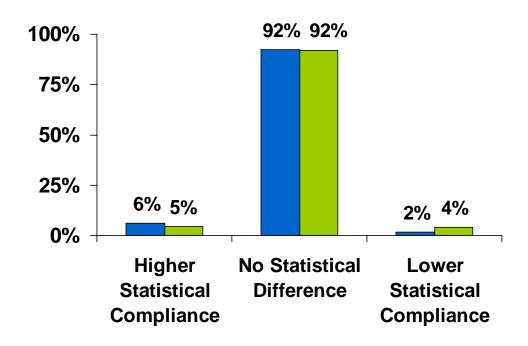
Medical Care Best Practice Measures

New CIGNA Choice Fund members continued to receive recommended care at similar rates as when in the traditional plan population

Medical Best Practice Measure Comparison

CIGNA Choice Fund vs. Traditional Plans

■ 2005 Traditional ■ 2006 CIGNA Choice Fund



More than 300 measures were assessed in each year

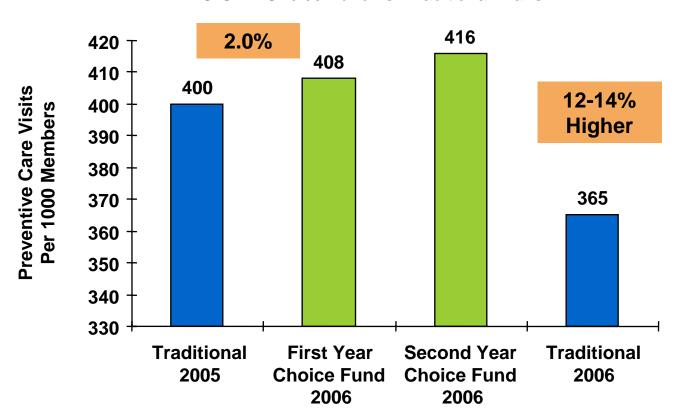


Preventive Care

Preventive care visits for New CIGNA Choice Fund members increased over the prior period while both first and second year CIGNA Choice Fund members accessed preventive care at a much higher rate than traditional plans in the current period

Preventive Care Visits

CIGNA Choice Fund vs. Traditional Plans



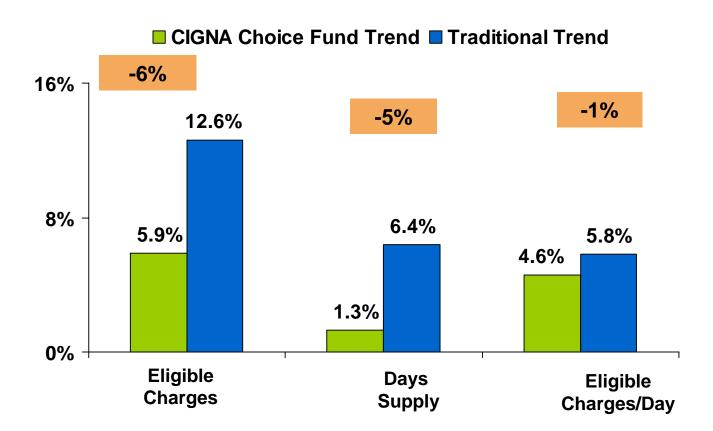


Total Pharmacy Utilization

Total Pharmacy costs were lower than traditional plan costs, while days supply increased

Pharmacy Utilization

CIGNA Choice Fund vs. Traditional Plans







CIGNA Choice Fund® Two Year Experience Study 2005-2006

December, 2007